

TEACHER GUIDE Volume 15, Issue 3 2015/2016

Welcome to Ag@School!

Class sets of this magazine, aimed primarily at 4th grade level, are FREE to subscribing Washington teachers. Instructions for subscribing are on Page 6.

This is the last of three issues for 2015-2016. Your subscription for next year will NOT be automatically renewed. We need to hear from you that you would like to continue receiving the subscription. We need to hear from you by mid-September. Thank you in advance for your help. The first issue next fall should arrive at schools around the end of September.

Produced by Washington Ag in the Classroom, Ag@School is designed to help teachers meet student educational goals as well as develop agricultural literacy.

This issue is designed to help students understand:

• the role of agriculture in the conservation of our natural resources, and its importance to the industry

- what the term sustainable agriculture means
- that good farmland is a very limited resource

• why controlling pests is necessary for agriculture, for humans, and for wildlife

• that Earth Day for agriculture is not just once a year, it's every day

Teacher Guide

• Reproducible activities in the teacher guide expand on concepts covered in the magazine: Page 4 includes vocabulary activities, and facts about sheep and wool production.

• The website www.waic.net will be updated with the Common Core and EALRs as they apply to this issue.

Vocabulary Words

Each issue will introduce several words that may be unfamiliar to students. These words will appear in bold type the first time they are used. Words in this issue include: stewardship, sustainable agriculture, natural resources, conservation, humus, controlled burning, wildfires, sows, farrowing, noxious weeds, Integrated Pest Management, and watershed. Definitions can be found scattered throughout the magazine.

Ag@School Funding

Many businesses, organizations, public agencies and individuals contribute money and time to providing you this magazine at no cost. They are listed on Pages 5 and 6 along with a suggested activity for research and writing letters of thanks. We suggest using the activity as a small group project both for internet research practice and, of course, letter writing experience.

Cover - Protecting Agriculture's Tools Background:

Cultural practices, machinery, and technology in agriculture have advanced in ways that has even amazed farmers. The basic tools of this business have not changed since farming began more than 10,000 years ago. Air, water, soil, and solar energy are essential for plant life, without which animals and humans could not exist.

Care of these tools is important, possibly more so for agriculture than for any other industry. Agriculture takes this job seriously. Stewardship has advanced as science and technology have progressed. Today's farming is a far cry from that practiced just a few decades ago.

Discussion starters:

1. Using the definition of stewardship, ("management and care of basic tools of a trade") discuss the four basic tools. Brainstorm which of these the farmer can control and why.

2. Discuss the importance of proper care of air, water, and soil and how urban and rural residents might have differing views on the best use of these resources (water for example, farming use vs recreational use).

Answers page 1:

(1)

solar energy; 2) soil; 3) water; 4) air

Page 2 – Think and Discuss

Discussion starters:

1. Why are farmers important environmentalists? It is the right thing to do and they know that they need to care for the land and livestock in order for it to be productive and prosperous in the future. Farmers are "caretakers" of the land. Their livelihood depends on keeping the soil, water, and air clean and healthy.

 Talk about the true definition of sustainable agriculture.
 What would happen if people could not make a living? If all US farmers went out of business what would replace agriculture on the land? Where would people get their food?
 What are Washington's natural resources? Brainstorm a list of all the wonderful things that occupy our land, air and water. Don't forget people! Why is it necessary to protect these treasures?

SHEEP

Talk about the benefits and drawbacks to animals grazing. For the most part farmers and animals can peacefully coexist. However, animals can cause significant damage to crops and animals in specific locations. (Deleterious wildlife would include deer, elk, geese, starlings, bears, and wolves—to name a few). In Washington State there is not adequate funding to compensate farmers and ranchers suffering losses from wildlife damages. Sheep mostly graze in very large flocks. Although they will eat some plants that cows will not, they also can be poisoned by some plants. Sheep need to be kept on a growth schedule so that they can be marketed in a timely fashion. Goats can be pushed to eat many more plants that are undesirable, but they will gain weight doing so. Answers to Activity: Herbicide, Food, Fiber, Grazing Sentence: Sheep are earth friendly. SOIL

Soil erosion can become a source of water pollution. Farming machinery and tillage practices have greatly reduced erosion in the fields. The use of irrigation sprinklers rather than flooding the fields has lessened erosion in the fields.

Discussion Starter:

Discuss soil erosion and how it might be lessened.


Page 3 <u>FIRE</u>

Fire can benefit the land or cause it great damage. Talk about the difference between when a fire is set intentionally and monitored and when it is set through carelessness and rages out of control.

Pages 4/5 PIGS

Pigs are raised all over the state of Washington. Seattle, Davenport, Ellensburg, Ione, and Golden Bar are a few of the places where pigs are raised and processed on a small scale. We only produce a fraction of the pork we consume. Washington state lacks commercial processing facilities for pigs. Pigs are raised for their meat which is pork and to be shown by 4H and FFA members at shows and fairs.

Here is a fun pig maze to reproduce for your students.



Page 6

2

Discussion starters:


1. Talk about what makes something a pest. What are the main pests that farmers contend with? How do they differ from pests that confront the students?

2. What could happen if we did nothing to control pests? Water supply? Hospitals? School kitchens?

3. Discuss reasons why a farmer would choose a pesticide or a 'good bug' for pest control. (Remember to consider costs, effectiveness, and the fact that good bugs take longer to work)

4. When would a flower be considered a weed? Why? Why are noxious weeds so hard to get rid of?

Word search solutions page 6



Page 7

Answers page 7:

Bee trivia: 1) 15 miles per hour; 2) 800 to 1500; 3) 40 to 50 times; 4) 2 tablespoons of fuel (honey).

Answers page 7:

What is the #1 pest in ag? – weeds; What is the most important insect to agriculture? – honeybee; Four ways that weed seeds can spread: wind, water, animals and humans.

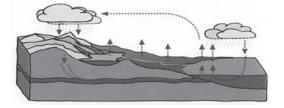
Three good bugs – ladybugs, lacewings, praying mantises

Page 8 - Every day is Earth Day!

Discussion starter:

Discuss why every day is Earth Day to a farmer. Why must he take care of natural resources? **<u>Activity:</u>**

Make a quick watershed model by crumpling newspaper and draping a piece of plastic over the 'hills'. Spray on water and have students trace the movement downhill. Discuss what watershed you live in and where your runoff eventually ends up.



Answers to Earth Day Puzzle

Across: 1) weeds; 4) erosion; 7) litter; 8) habitat; 9) topsoil Down: 1) water; 2) conservation; 3) wildlife; 5) stewardship; 6) recycling.

Learn More About Agriculture

Websites: To learn more about the topics covered in this issue visit the following:

<u>www.nwcb.wa.gov/</u>click on 'Education' to find curriculum and activities about noxious weeds.

<u>www.epa.gov/OGWDW/kids/cycle.html</u>EPA's water site for kids. Games, puzzles and online activities by grade level.

<u>www.awwa.org/Advocacy/learn/</u>American Water Works Assn. Click on youth education.

<u>www.waic.org</u>Teacher resources and student pages; links to other state Ag in the Classroom programs.



Publication and Credits

Ag@School is a publication of Washington Agriculture in the Classroom, a non-profit entity created in 1981 to encourage and help teachers increase agricultural literacy in their students. Teachers may reproduce any pages for use.

Graphic design by Mike Hendricks, Hendricks Design. Edited by AhShalla Harris.

Sheep Get Haircuts Too!

Wool is the protective coat (fleece) from sheep or other animals and is an important animal fiber. Wool



(fleece) from sheep or other animals and is an important animal fiber. Woo is a very renewable resource because sheep get haircuts every year. This is called shearing and it is done after the weather warms up in the late spring. The wool will grow again during the summer and fall and will be long enough to keep the animal warm through the winter.

Sheep are raised in flocks. A female sheep is a ewe, a male sheep is a ram, and young sheep are called lambs.

After shearing, a fleece is graded to determine the quality or value. The grading depends on both the length of and the thickness of the fibers. Finer wool makes softer fabric. The wool is then cleaned and untangled. This is called carding. It is then spun into yarn and woven into fabric. Wool is great for many products such as: sweaters, jackets, scarves, suits, carpets, and blankets.

After reading about wool, draw a line from the words to their definitions.

fleece	A female sheep
carding	A young sheep
ram	A sheep haircut
ewe	Untangling wool fiber
lamb	A sheep's coat
shearing	A male sheep

Tell What You Learned

- 1. Looking at the cover of this magazine, tell what the basic tools for agriculture are and explain why they are necessary for growing plants.
- 2. How would you describe the role of agriculture in managing or taking care of natural resources?
- 3. Persuade the reader that the goal of agriculture should be to grow more food on less land. Give reasons to back up your argument.

Where does your Ag@School magazine come from? Who pays for Lots of people cooperate to distribute this magazine across the state. Washington Ag in the Classroom is the lead organization, but we do not do it alone. All of the following people, businesses, and organizations contribute support. Look through the list. Do you recognize anyone? Pick some of the sponsors to research. Have your students write one or more of them a thank you letter.

2015 Washington Ag In the Classroom Sponsors

Note: The New Sponsor Levels became effective as of 1-1-2016. 2015 Sponsors are listed according to the Levels to show the sponsors where their support fits into the new program.

5

Acheson Ranches/Rob & Louise Acheson Adams County Association of Wheat Growers Ag Énterprise Supply, Inc. Aldrich Berry Farm and Nursery, Inc. Lisa Avery Balmelli Logging & Livestock Benton County Cattlemen's Association Benton County Farm Bureau Buzz & E. Jean Berney Mary M Brandt Brad & Kristin Cameron/Cameron Bros. Ranches Cerqui Farms Chehalis Livestock Market Clallam County Pomona Grange #31 Clark County Dairy Women Columbia County Crop Improvement Association Cridlebaugh Bookkeeping & Tax Service Douglas County Association of Wheat Growers East Hill Grange #786 Edgewood Grange # 266 Elk Plain Grange # 782 First Baptist Christian Academy Franklin County Farm Bureau/Farm Fair GWK & RR Krause Properties Grant County Association of Wheat Growers Grays Harbor Dairy Women Grebb, Johnson, Reed & Wachsmith, LLP Curtis R.& Erika Hennings H & S Services, Inc. Hopewell Grange #518 Heinz & Doris Humann Janett & Associates, LLC Becky Johnson Kenova Grange # 556 King County Pomona Grange # 13 Michael S. & Laura Kitchen Kittitas County Cattlemen's Association Kittitas County Cattlewomen Kittitas County Sheep Producers Association Nancy S. Koshi Larry Ludwig Meridian Grange #265 Pacific Northwest Vegetable Association Michael & Denise Peters Pleasant Hill Grange #101 Glenn Rasmussen CPA Hal & Robyn Meenach Pacific Northwest Aerial Applicators Alliance Robert M. Trask Agency, Inc. Esther Roesberry Snake River Pomona Grange # 51 Thurston County Cattlewomen Maple Wood Farm, Inc. McMillian Grange # 848 Northwest Dairy Association/Darigold, Inc.

OPM Polled Herefords/Jerry & Eileen Owens Okanogan County Cattlewomen Pacific Coast Shellfish Growers Association Pacific Northwest Canned Pear Service Pierce County Pomona Grange # 16 Riverside Valley Grange # 1047 Rosbach Farms Inc. John & Fredricka Siegel Skagit Farmers Supply Snohomish County Dairy Women Snohomish Farm Bureau StormHaaven Farm/Larry & Cheryl DeHaan Taylor Ranches/Susan Taylor & Katy Cavanaugh The McGregor Company Washington Alfalfa Seed Commission Washington Association of Wine Grape Growers Washington Blueberry Commission Washington Cattle Feeders Association Washington Cattlemen's Association Washington Dry Pea & Lentil Association Washington Mint Growers Association Washington State Angus Auxillary Washington State Beef Commission Washington State Deer Commission Washington State Cattle Women Washington State Seed Potato Commission Washington State Sheep Producers Washington State Wool Growers Aux. Washougal Grange #69 Whatcom County Farm Bureau Western Helicopter Service Whitman County Association of Wheat Growers Yakima County Cattlemen's Association Yakima County Farm Bureau Inc. Yakima Pomological Club Young Farmers and Ranchers/Women's Committee Farm Bureau

Over \$500

American Egg Board Franklin County Cattlemen's Association King Pierce Farm Bureau LaShaw Ag Inc. Lewis County Farm Bureau E. M. Lind Skagit County Farm Bureau Washington Grain Commission Washington Pork Producers Washington State Dairy Products Commission Washington State Hay Growers Association Washington State Fruit Commission/Northwest Cherries Washington State Potato Commission Washington Wheat Foundation Wilco

Washington Ag In the Classroom Board Members and Staff Providing Support through Time, Fuel, and Financial Donations

Louise Acheson – Beef Lisa Avery – Friend of Ag Katy Cavanaugh – Teacher Cheryl DeHaan – Dairy Terese Engelke – Row Crops/Cherries AhShalla Harris – Friend of Ag Kristen Hinton-Vanvalkenburg – Cattle Susan Kerr – WSU Representative Robyn Meenach – Wheat/Grain Eileen Owens – Cattle Susan Taylor – Beef



Effective January 1, 2016 NEW Annual Sponsor Levels & Benefits

Level 1 – Up to \$100

One time per year listed as a sponsor in the Teacher's Guide of Ag@School magazine

Level 2 - \$101-\$250

All of the above, plus listed as a sponsor on our website, social media and printed material

Level 3 - \$250-\$500

All of the above, plus a link to your website posted on our website

Level 4 - \$501-\$1000

All of the above, plus your logo posted on our website and printed in Ag@School once a year

Level 5 - \$1001-\$2500

All of the above, plus an invitation to sponsor an article with logo, in one issue of Ag@School Level 6 - \$2501-\$5000

All of the above, plus career corner and company highlight feature in an issue of Ag@School Level 7 - \$5000-\$10,000+

All of the above, plus listed as a sponsor with logo in the Annual WAIC Newspapers In Education project and the opportunity to have an Aurasma video link with your sponsored article in Ag@School

-Subscribe to Ag@School-

Class sets of Ag@School are **FREE** to Washington teachers. To subscribe send an email from your <u>own</u> email address (do not use someone else's mailbox) to <u>info@waic.net</u>. In the subject line type "Subscribe". In the body of the message state the following:

• Your name, grade you teach, and number of students in your class

- Your school's full name (no abbreviations please)
 - School's mailing address (for postal delivery)

Donations Welcomed

- School 9 maining address (for postal delivery)
 The county in which your school is located
- School's phone number including area code

You may also subscribe via postal mail by sending the above information to:

Washington Ag in the Classroom • 975 Carpenter Road NE Suite 301 Lacey WA 98516

Sorry, subscriptions are not accepted by phone.

Subscriptions are not automatically renewed.

We need to hear from you by mid-September to let us know you would like to continue to receive the publications. Thank you.