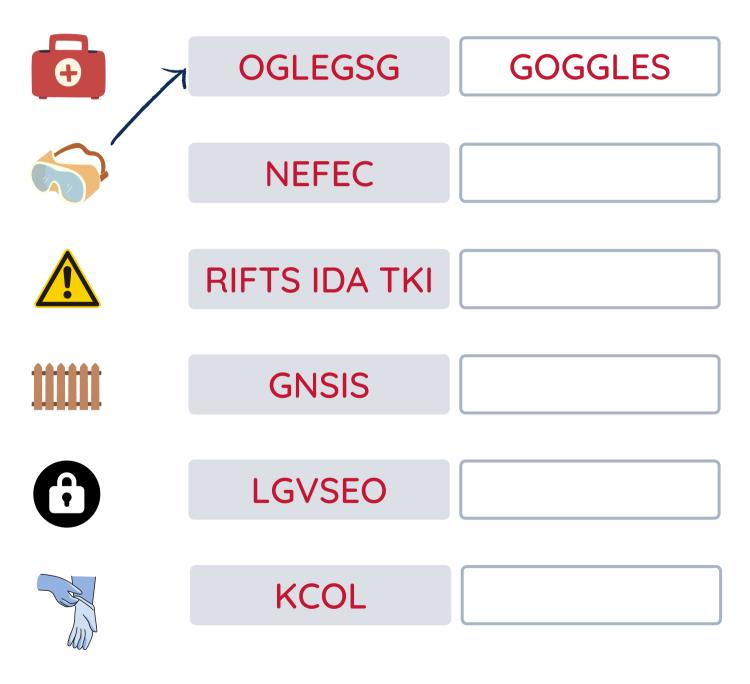




Unscramble the letters, write the word down and connect to the correct safety equipment.










It's fun to play outside, but make sure you are in a safe area. These friends are playing on the side of the fence that is away from large animals. Color the scene below!



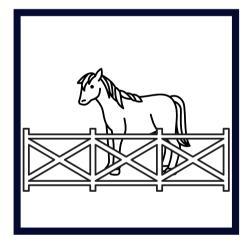


Trace the safety reminders and color the related photo.



Even though it may look fun, sitting on someone's lap in the tractor is not safe. **No seat, no rider.** 





Animals might seem friendly, but they can be unpredictable. Stand back **behind fencing**.

Stay behind fence



If you don't know what it is, never put it in your mouth. Chemicals and pesticides are **not safe to eat or drink**.

Don't touch chemicals








Search for the farm and safety related words listed on the side.


LI														Horse
WQ		-												Cattle
B J														Fencing
ΥΑ														C
FΕ														Chicken
ΥZ														Walk
VP										-		-		Destisides
ΝΙ	L	Α	S	Ε	Ο	G	S	С	С	Х	Т	Μ	Κ	Pesticides
ΚΙ				-	_		-		-	_			-	Hazard
DΡ	Х	Х	J	Α	I	Υ	S	Х	Ε	U	Α	W	Α	Listen
ΒΝ	S	Ρ	Ρ		R	С	D	Ε	Ν	S	С	U	Ν	
DD	S	R	Κ	Х	Х	D	T	Ε	С	I	Т	Ι	Ζ	Electric Fence
ΕΥ	S	Ρ	J	Ζ	Ε	D	Ρ	D	Е	Х	0	S	G	Tractor
ΙΑ	Ζ	Х	Ρ	W	S	D	R	С	Е	Ρ	R	В	С	Safety
ΧD	Т	W	R	Μ	U	Х	Κ	I	Q	S	J	Ν	Ζ	Surety

Color the vegetables. Circle your favorite!





Copy the colors of the first drawing of the tractor on the blank tractor below. The colors needed are provided under the drawing.










Help the siblings get home by avoiding any potential safety hazards on the farm.










**Circle the safety equipment** that can be found on a farm. Put an X through the non-safety related items.









Cross out the letters X, Y, Z to reveal an important safety rule. Then write the sentence in the blanks.

L	Y	I	S	Y	z	т
E	x	x	Ν	Z	т	0
z	т	R	Y	U	S	х
x	т	E	х	D	z	А
D	x	U	Z	L	т	S





## Thank You Note

Farmers work hard to keep us and our food safe. Trace the sentence below and draw what you learned from the activity sheet below! If you know a farmer, cut the picture out with help from an adult and it to give the farmer as a thank you card.

## 

I learned all about farm safety!









For more resources including lesson plans, farm videos, and activities for all ages, visit virginia.agclassroom.org.



